# ABERDEEN CITY COUNCIL

COMMITTEE	Education, Culture and Sport
DATE	20 <sup>th</sup> January 2011
DIRECTOR	Annette Bruton
TITLE OF REPORT	Education, Culture and Sport November 2010 Performance Report
REPORT NUMBER	ECS/11/006

#### 1. PURPOSE OF REPORT

The purpose of this report is to:

• provide Elected Members with a summary of performance data up to November 2010 from the Education, Culture and Sport Directorate

#### 2. **RECOMMENDATION(S)**

The Committee are asked to:

- Approve the Service performance report for November 2010
- Approve the progress against impact measures, outcomes and actions as set out in the ECS Service Plan, and
- Note our plans to develop reports further, to include the risk register for the ECS Service within the next performance report and to invite comments and feedback from Elected Members

#### 3. FINANCIAL IMPLICATIONS

There are no direct financial implications arising directly from the report.

#### 4. OTHER IMPLICATIONS

There are no direct implications arising from this report however, the purpose of performance measurement and reporting is to manage improvement to services to the community. The measures ensure linkage to the Single Outcome Agreement, the Administration's Policy Statement - Vibrant, Dynamic and Forward Looking and the themes contained in "Improving Scottish Education." Improvements in the services provided by Education, Culture and Sport impact positively on communities across the City.

# 5. BACKGROUND/MAIN ISSUES

5.1 This report provides Elected Members with a summary of performance data up to November 2010 from the Education, Culture and Sport Directorate. Elected Members should note that, for the first time, the report shows our performance against the key priorities as set out in our Education, Culture and Sports Interim Service Plan 2010-2013. Our Service Plan sets the context for service delivery and outlines the key performance indicators, improvement actions and outcome measures which we use to assess the performance and progress of each priority. This type of reporting is intended to be more informative, transparent and outcome-focussed. In this way, Elected Members can expect to see clearly the direction of travel of the Education, Culture and Sports Service. Members should note that our performance reporting will continue to develop over the coming months and that, as this is the first such report, the report is relatively large. Future reports will, in the main, focus on exception reporting.

5.2 The November 2010 report consists of 6 appendices as outlined below:

- Appendix 1: Education, Culture and Sports Committee Service Plan
   Balanced Scorecard
- Appendix 2 **HMIE follow-through reports** on the education services and the educational psychology services December 2010
- Appendix 3 **Neighbourhood Community Action Plan** achievements from March to September 2010
- Appendix 4 Leaver Destinations for 2009/10
- Appendix 5 Adult Learning achievements from January to June 2010
- Appendix 6 Closing the gap update

5.3 Within the report the following symbols are used:

#### Performance Measures Traffic Light Icon

- On target
- Within 5% of target and being monitored
- Within 20% of target and being actively pursued
- Data only PI as there is no target set

# Short Term Trend Arrow

- Improvement from last reporting period
- Reduction from last reporting period
- No change since last reporting period
- Unable to determine trend

# Long-term Trend arrow

- Improvement from the previous year
- Reduction from the previous year
- No change since last year
- Unable to determine trend

**Progress bars :** Show the percentage progress to date (when compared against the target end date)

5.4 Members should note that our work to develop a robust performance management framework for the Directorate utilising Covalent will be ongoing throughout the coming months and that their comments, observations and feedback would be appreciated. Members can anticipate that our next performance report will include performance against the full set of actions within the Education, Culture and Sports Service Improvement Plan and the Education, Culture and Sports Risk Register.

# 6. IMPACT

#### Legal

The Council is required to act as set out in the Statutory Performance Indicator Direction.

#### Resources

No additional resources are required to undertake performance management which is a core responsibility of managers.

#### Other

There are no property, equipment or Health and Safety implications arising directly from this report.

# 7. BACKGROUND PAPERS

- Appendix 1: Education, Culture and Sports Committee Service Plan Balanced Scorecard
- Appendix 2 **HMIE follow-through reports** on the education services and the educational psychology services December 2010
- Appendix 3 **Neighbourhood Community Action Plan** achievements from March to September 2010
- Appendix 4 Leaver Destinations for 2009/10
- Appendix 5 Adult Learning achievements from January to June 2010
- Appendix 6 Closing the gap update

# 8. **REPORT AUTHOR DETAILS**

Sarah Gear, Service Manager (Policy and Performance) Education, Culture & Sport

- 01224 522865

# **Education Culture and Sport Service Plan - Progress and Performance**

**Report Authors:** Michael Parker, Denise Godsman & Sarah Gear **Generated on:** 14 & 23 December 2010 and 3<sup>rd</sup> January 2011



Priority 01 - Curriculum for Excellence

01.01 - Children and young people access positive learning environments and develop their skills, confidence and self esteem to the fullest potential

Code	Action		Due Date	Progress Bar	Expected Outcome	Portfolio Owners	
		arly years development, learning and care experiences via ation of the Early Years Framework	29 Mar 2013	0%		David Leng	
Progress							

Code	Action		Due Date	Progress Bar	Expected Outcome	Portfolio Owners
ECS-SP 01.01b		Curriculum for Excellence as part of 3 year rolling programme with s on literacy and numeracy	31 Mar 2013	0%		David Leng
Progress		Schools have been working on embedding Curriculum for Excellence inspection report (please refer to Appendix 2). All schools are drivin working with other professionals is taking place. There is also a ran Curriculum for Excellence. A Literacy Group has been established w Literacy Strategy for the City. Every school now has a Literacy Coor materials for schools to use in the development of Numeracy. Nume	ng forward devel ge of working gr ith representativ dinator. The Nu	opments in their oups at authorit ves from various meracy Group ha	school communities and y level which are striving sectors. The group meet as launched a Numeracy	many at an ASG level too. Collaborative to shape the strategic plans for s monthly and will be developing a CD which holds a wealth of support

Code	Action		Due Date	Progress Bar	Expected Outcome	Portfolio Owners
	Ensure the of the lear	delivery of high quality learning experiences which meet the needs ner	31 Mar 2013	0%		David Leng
Progress		The ongoing self evaluation which staff in schools carry out on a reg a High Level Curriculum map which have informed the school impro Quality Improvement Officers (QIOs) continue to monitor the stand approach is being delivered to ensure that schools receive the nece A new model of School Review is being developed which will involve pupils. It is hoped to pilot this in spring 2011.	wement plans for ards in school the ssary support ar	or session 2010-2 prough regular vi nd challenge acco	2011. All plans have been isits, continuous support ording to need and curre	n submitted and feedback given. The and feedback. A more proportionate nt circumstances.

'What's the Story?' - a short story competition run by the Arts Education Teams of Aberdeen City and Aberdeenshire Council in conjunction with Word – University of Aberdeen Writer's Festival. Pupils from across the North East were invited to write a short story based on the theme of 'Something to Celebrate'. Eleven winners were selected from over 100 entries from Aberdeen City and Aberdeenshire secondary pupils.

Leafing the Green - A two year writer in residence programme as the main education initiative for The Green Townscape Heritage Initiative commenced in October 2010. Funding of £50,000 from Scottish Arts Council Lottery and £20,000 The Green Townscape Heritage Initiative.

Northfield Reads - a project aimed at improving the literacy levels of some of the school's pupils by encouraging them to read for pleasure and develop reading as a habit. The project, which secured a £9,600 grant from Awards for All, included the design and installation of a new reading area in the school library, new reading materials, the installation of IT equipment for book reviews, author visits and training for teachers and librarians. The end result is a significant improvement in pupils' reading habits.

Citymoves promotion of dance in education - Increase opportunities for people to participate in dance and for young talent to be nurtured by providing a wide variety of creative and imaginative cross curricular workshops which are specifically devised to help deliver the arts infused approach to learning promoted in the Curriculum for Excellence.

Performance Measu	erformance Measure								
% of primary schools	% of primary schools receiving positive HMIe inspection reports (financial year)								
<b>Report Date Ranges</b>	l .	Analysis/Action							
	Value	Target	Long Trend	Short Trend	Status	This cumulative indicator represents the 1 primary inspection (Cornhill School) so far during the financial			
2010/11	100%	90%			0	year 2010/2011. Please also refer to Quality Improvement actions under ECS-SP 01.01c			

Performance Measu	re								
% of secondary schoo	Is receiving positive HN								
<b>Report Date Ranges</b>	;	Analysis/Action							
	Value	This cumulative indicator represents the 1 secondary inspection (Harlaw Academy) so far during the							
2010/11	100%	90%			<b>I</b>	financial year 2010/2011. Please also refer to Qualit Improvement actions under ECS-SP 01.01c			

% of special schools r	% of special schools receiving positive HMIe inspection reports (financial year)									
Report Date Ranges	Report Date Ranges Analysis/Action									
	Value	Target	Long Trend	Short Trend	Status	This cumulative indicator represents the 1 special school inspection (Pupil Support Service) so far				
2010/11	50%	90%				during the financial year 2010/2011. Please also refer to Quality Improvement actions under ECS-SP				
1		-	<u>.</u>	<u>^</u>	•	01.01c				

Performance Measu	erformance Measure									
% of partner provider	6 of partner provider pre-school education centres and nurseries receiving positive inspection reports from HMIe and Care Commission joint inspections									
<b>Report Date Ranges</b>		Analysis/Action								
						This cumulative indicator represents the 4 pre-school				
	Value	Target	Long Trend	Short Trend	Status	partner provider joint inspections (2 of which were				
2010/11	50%	100%		-		positive) so far during the financial year 2010/2011. Please also refer to Quality Improvement actions				
		under ECS-SP 01.01a								

Performance Measu	Performance Measure								
% of partner provider	% of partner provider pre-school education centres and nurseries receiving positive inspection reports from Care Commission inspections								
<b>Report Date Ranges</b>		Analysis/Action							
	Value	This cumulative indicator represents the 4 pre-school partner provider Care Commission inspections so far							
2010/11	100%	during the financial year 2010/2011. Please also refer to Quality Improvement actions under ECS-SP							
		01.01a							

01.02 - In	01.02 - Improve the outcomes for all our children and young people						
Code	Action Due Date Progress Bar Expected Outcome Portfolio Owners						
		t action plans to support young people under More Choices, nces Strategy and 16+ Learning Choices	31 Mar 2013	30%		Patricia Cassidy	
Progress							

Code	Action		Due Date	Progress Bar	Expected Outcome	Portfolio Owners
ECS-SP 01.02b	Implement	improved work experience opportunities	31 Mar 2011	0%		Patricia Cassidy
Progress	;	Engage the business community, including the public sector, in the work relation training/learning. 320 businesses contacted to update of pupils placed via schools since the start of terms (August 2010) I 20 pupils. Bucksburn Academy S5/6 10 pupils.	information to	support work pla	cements (November 201	0) 89 positive returns to date. Numbers
Work with young people, particularly those in the MCMC group to support them in their transition into employment Target for 2010/2011 120 Young People in the MCMC GROUP to be engaged in ToolKit for Progress work Placements						

Priority 0	Priority 02 - Fit for Purpose Schools & Learning Centres							
02.01 - E	02.01 - Everyone will have access to high quality learning environments and facilities supporting them to achieve their full potential							
Code	Action Due Date Progress Bar Expected Outcome Portfolio Owners							
ECS-SP 02.01a						David Leng		
Progress	The opening of Seaton and Manor Park brings the total up to nine new city schools in 18 months. Seaton School has been completely remodelled to provide facilities for up to 198 pupils and incorporates community facilities a family centre and a police office. Manor Park replaces part of Middlefield. Smithfield and Marchburn							

Code	Action		Due Date	Progress Bar	Expected Outcome	Portfolio Owners
	Develop and implement Learning Estate Strategy to ensure an affordable and sustainable learning estate which makes best use of resources, ensuring focus on areas of greatest need		29 Mar 2013	30%		Charlie Penman
Progress       Comprehensive engagement exercise undertaken and report presensetting out short, medium and longer term options. Work progressin Currently undertaking statutory consultation on the closure of Raed-facility on the Raeden site. Currently developing possible approache review during 2011. Wherever possible, we are seeking to declare vuse resources.		ng on the develo len Nursery; Haz es to reviewing t	opment of a new dewood and Woo he Primary Scho	-build primary school, to odlands Special Schools, ol Estate, with a view to	replace Bucksburn and Newhills Schools. and replacement with a purpose-built new embarking on a comprehensive city-wide	

Code	Action	Due Date	Progress Bar	Expected Outcome	Portfolio Owners
	Establish effective learning hubs - communities of schools, community education, libraries and other learning providers	31 Dec 2013	60%		Patricia Cassidy

	Education, Culture & Sport Committee, at its meeting of 27 May 2010, approved the establishment of 6 Community Learning Hubs as follows: with the locations of a further 2 to be decided as follows:
Progress	Bucksburn Academy Campus and The Beacon Centre for Bucksburn and Dyce ASGs Seaton 3Rs Primary School for St Machar ASG Rosemount Community Learning and Development Centre for Grammar ASG Torry Academy for Torry/Kincorth ASGs Kaimhill 3Rs Primary School for Harlaw/Hazlehead ASGs Northfield Community Learning & Development Centre for Northfield ASG
	Education, Culture and Sport Committee, at its meeting of 18 November 2010, confirmed Cults Academy as the Cults ASG Community Learning Hub.
	Further report to be presented on options for Oldmachar/Bridge of Don ASGs
	Lead officers have been appointed to each of these community learning hubs to assist with implementation plans and the development of Learning Partnerships in each respective area.

Code	Action		Due Date	Progress Bar	Expected Outcome	Portfolio Owners
ECS-SP 02.01d				14%		Patricia Cassidy
Progress	s	Plans for a new 50 metre swimming pool in Aberdeen have been red Committee will meet to consider the plans, lodged by Aberdeen Spo former Linksfield Academy in Seaton and replace it with a Common rooms and café, car parking and landscaping. The development will which will be closer to Aberdeen Sports Village. It will be linked to t	orts Village, at th wealth/Olympic have two distin	ne Town House o Games standard ct elements – th	on 28 October. The applic swimming pool, related e main pool hall of at the	ation seeks permission to demolish the facilities including a health suite, meeting a north part of the site and the diving hall

Code	Action	ction		Progress Bar	Expected Outcome	Portfolio Owners		
ECS-SP 02.01e	Redevelopment of Aberdeen Art Gallery and storage of the City's reserve collections		31 Dec 2013	30%		Patricia Cassidy		
Progress		Redevelopment of Aberdeen Art Gallery - Progress report considered and agreed at Education, Culture and Sport Committee on 18/11/10. Committee agreed to the progression of a fundraising campaign at no net cost to the Council.						
Museums Collection Centre - Preparation work for phase 1 - to prepare the collections for the move from current storage facility in Frederick Si Work is also ongoing to identify a suitable site to move collections to once the sale of the Frederick Street site to NHS Grampian is concluded. I establishment of a Community Collections Centre are dependent on the Council's Priority Based Budget exercise.								

Performance Measure	
Collective number of monthly visits to libraries in person	
Report Date Ranges	Analysis/Action

	Value	Long Trend	Short Trend	Status
April 2010	97,469	-	-	
May 2010	98,600			2
June 2010	96,998			<u>~</u>
July 2010	98,664			
August 2010	102,723			<u>~</u>
September 2010	101,715			2
October 2010	95,994			2
November 2010	94,790			<u>~</u>
December 2010				
January 2011				
February 2011				
March 2011				
2010/11	786,953		-	2

#### 10 December 2010 Analysis:

The wintry weather at the end of the month affected libraries in particular with the early closure of Cults, Culter and Dyce on the 29th of November. Visitor numbers as a result are significantly down for the month. Other factors are: the continued closure of Kaimhill community library while the new 3Rs building is built and the loss of statistics from Linksfield Library which closed on the 30th September, Some school visits were also cancelled at the end of the month due to the bad weather. The launch of "Grampian Lives" book by David Northcroft was also postponed as was the Scottish Educational Trust's speaking competition hosted by Europe Direct. During November the YMCA exhibition, celebrating 150 years of the work of the YMCA in the North East of Scotland was at Kincorth Library and Customer access Point. Classes from local Schools visited the library to see the exhibition, learn about the work of the YMCA and find out about the services available. This resulted in an increase in the number of books borrowed by children at Kincorth during the month. The Local development Plan road show visited Kincorth, Mastrick, Northfield and Tillydrone Libraries during the month and the Central Lending Library had an exhibition on World War 2 from Dunnet Head Educational Trust which attracted Issue figures have also increased at 9 out of 16 libraries particularly to adults; children's issues were affected by the weather but still showed an increase on last year at 9 libraries. For the first time there has been an increase on books loaned to adults from the Central Library on this time last year. In addition many people have been taking advantage of our telephone and online renewal services and there has been an increase on the amount of reservations made on line. PC usage and general issues are all considerably down on last year also due to severe weather. In addition there was a disruption in the WiFi service at the Central library on the 3rd November for 2 hours and there was no PC access all day on the 13th due to a server upgrade as part of planned annual upgrades and maintenance. There has been a change to the method for recording statistics with us adopting utilising nationally

accepted standards and this has been rolled out to all libraries after the completion of the pilot.

#### Action:

Libraries are continuing to promote more use of community libraries via schools and local groups including the Information services programme of road shows entitled Information 4u @ the library increasing awareness of services available in libraries and online. The planned programme of Christmas story times and activities is in place and hopefully will not be disrupted by the continuing bad weather. The two events postponed in November, the speaking competition and the book launch will now take place during December. Wifi is now available at 7 community libraries across the city in addition to the Central Library and Aberdeen Art Gallery and we are in the process of publicising.

Performance Measure

Number of monthly issues

Report Date Ranges

	Value	Long Trend	Short Trend	Status
April 2010	86,296			<b>2</b>
May 2010	83,476	<b></b>	-	<u></u>
June 2010	79,106		•	2
July 2010	86,125			<b>2</b>
August 2010	85,656		-	<b>2</b>
September 2010	80,802			2
October 2010	84,980	1		2
November 2010	77,435	-	-	<b>2</b>
December 2010				
January 2011				
February 2011				
March 2011				
2010/11	77,435			<b>~</b>

Priority 03	riority 03 - Learning in the Wider Community						
03.01 - Er	03.01 - Encourage people of all ages to play an active role in their learning in order to maximise their potential						
Code	Action	Due Date	Progress Bar	Expected Outcome	Portfolio Owners		

1	 d implement the Aberdeen Learning Strategy outlining key nts and improvements of city learning services	31 Mar 2011	66%		David Leng
Progress	Aberdeen Learning Strategy approved at Education, Culture and Sp the rollout of the Strategy.	ort on 16 Septer	nber 2010. Majo	r pieces of work are beir	ng developed and implemented as part of

Code	Action		Due Date	Progress Bar	Expected Outcome	Portfolio Owners
ECS-SP 03.01b	Implement the recommendations of the Scottish Schools (Parental Involvement) Act 2006		31 Dec 2010	0%		David Leng
Report presented to Education, Culture and Sport Committee on 18 been implemented. The Forum complements the termly meetings st effective communication between parents and the Authority.           Progress				, ,	2	,
		The new Forum consists of up to twenty-four representatives, two or and is quickly beginning to establish itself. A Chair and other appro- and Terms of Reference are being finalised.			1, ( )	e the Forum has met on four occasions

Code	Action		Due Date	Progress Bar	Expected Outcome	Portfolio Owners		
ECS-SP 03.01c	Facilitate high quality adult learning services with a particular focus on youth and adult literacy and numeracy		31 Mar 2013	0%		Patricia Cassidy		
		The Healthy Minds Team and staff and learners from the South Area Adult Literacies Team recently won Good Practice in Adult Learning Awards. These new awards were sponsored by Scotland's Learning Partnership, which is also responsible for organising the annual Adult Learners' Week and Adult Learners' Awards. The Healthy Minds Team won their award for engaging and working with learners with mental health issues, and the South Adult Literacies Team were part of a North of Scotland wide collaborative project which resulted in a very successful conference for adult literacies learners in March 2010 which was organised and run by learners for learners. The City libraries are developing a Reader Development Programme to encourage confidence in emergent readers, growth in reading groups, and impact positively on literacy and numeracy.						

Code	Action	Due Date	Progress Bar	Expected Outcome	Portfolio Owners
	Every learner will have a personal learning plan developed following assessment of their skills, competencies and needs	31 Mar 2013	0%		Patricia Cassidy
Progress					

Performance Measure										
% of positive evaluations from HMIE of learning Communities (financial year)										
Report Date Ranges	5					Analysis/Action				
	Value	Target	Long Trend	Short Trend	Status	This cumulative indicator represents 1 learning community inspection (Harlaw learning community)				

					h	
Code	Action		Due Date	Progress Bar	Expected Outcome	Portfolio Owners
ECS-SP 03.02a			29 Mar 2013	0%		Patricia Cassidy
Progress	Progress Develop and sustain employment programmes which reflect the needs of the local economy, individual communities and those most distanced from the labour m					se most distanced from the labour market

03.03 - Improve engagement and sustained involvement of all people in the learning process										
Code	Action		Due Date	Progress Bar	Expected Outcome	Portfolio Owners				
ECS-SP 03.03a			31 Mar 2013	27%		Patricia Cassidy				
Progress		Museums and Galleries are presently working the Growing Audience The Library Service have been promoting use and raising awarenes has been rolled out to communities and the Central Library following	s of their facilitie	es and resources						

Code	Action		Due Date	Progress Bar	Expected Outcome	Portfolio Owners
ECS-SP 03.03b	Work with o	ther learning providers to build alternative curricula	31 Mar 2013	0%		Patricia Cassidy
Progress	5					

Code	Action		Due Date	Progress Bar	Expected Outcome	Portfolio Owners
ECS-SP 03.03c	Strengthen	Lifelong Learning Forum through appropriate membership	31 Mar 2013	0%		Patricia Cassidy
Progress	5		-			

Priority 04 - Technology	
04.01 - Encourage active and appropriate use of technology to widen learning opportunities	

Code         Action         Due Date         Progress Bar         Expected Outcome         Portfolio Owners	
---	--

ECS-SP 04.01a	Embed the	e use of ICT to enhance learning and teaching	31 Mar 2013	5%		Patricia Cassidy; David Leng; Charlie Penman			
Progress		Education Rolling Programme for ICT in schools - By the end of December all teaching and learning areas in all schools, nursery, primary, secondary and special will have interactive teaching and learning solutions installed. This is mainly in the form of interactive whiteboard and projector but in some appropriate cases it will be either slate and projector or interactive plasma screen and projector. Wireless Access in Schools - The 3Rs schools have access to a high grade wireless network (Trapeze). The following schools also have a Trapeze network: Woodside, Sunnybank, Cults Primary, Gilcomstoun.							
		National Assessment Resource - Scottish Schools Online Developme with Partner Providers have occurred and their access to NAR has b schools the ICT Curricular Team promotes this facility. Scottish Sch The Library Service is working in partnership with Aberdeenshire Lib packages are being developed by the Library Information Service. O Training is also being developed in Web 2.0 technology and social n	een planned and ools Online Deve orary and Inform Dutreach activitie	l is being implen elopment is prom nation Services to	nented. It will be 100% c noted in a similar fashion. o implement e-book lend	omplete in January 2011. On visits to ing. Information literacy skills training			

Code	Action	Due Date	Progress Bar	Expected Outcome	Portfolio Owners
ECS-SP 04.01b	Develop a Technology Strategy for Education, Culture and Sport	31 Mar 2011	0%		Charlie Penman
Progress					

Code	Action		Due Date	Progress Bar	Expected Outcome	Portfolio Owners
ECS-SP 04.01c	Develop us	er friendly learning websites	31 Mar 2013	0%		Patricia Cassidy
Progress	Progress Library web pages to be developed to allow for increased community information.					

Code	Action		Due Date	Progress Bar	Expected Outcome	Portfolio Owners
ECS-SP 04.01d	Further de	evelop online learning within communities	31 Mar 2013	33%		Patricia Cassidy
Progress		People's Network - Online Services from Public Libraries - the PC refor accessing internet and learning packages.	placement rollou	it programme fo	r 2010/11 is complete m	aintaining access for all to PCs adequate

Performance Measure										
Monthly number of times tha	lonthly number of times that terminals in Learning Centres and Learning Access Points are used									
Report Date Ranges	Report Date Ranges Analysis/Action									
	Analysis: PC usage and general issues are all considerably down on last year									

April 2010	19,626			also due to severe weather. In addition there was a disruption in the WiFi service
May 2010	19,271			at the Central library on the 3rd November for 2 hours and there was no
June 2010	19,081		 2	PC access all day on the 13th due to a server upgrade as part of planned annual upgrades and maintanance
July 2010	19,785		2	upgrades and maintenance. There has been a change to the method for recording statistics with us adopting
August 2010	20,445			utilising nationally accepted standards and this has been rolled out to all
September 2010	20,866	<b></b>	2	libraries after the completion of the pilot.
October 2010	19,501		 <b>2</b>	Action: Wifi is now available at 7 community libraries across the city in
November 2010	18,465			addition to the Central Library and Aberdeen Art Gallery and we are in the
December 2010				process of publicising.
January 2011				Please also refer to action and analysis
February 2011				as above for monthly visits to libraries in person
March 2011				
2010/11	157,040		<b>2</b>	

Priority 05 - Health and Wellbeing

05.01 - Encourage people to get involved in recreational activities, leisure pursuits and a wide variety of sports maximising the social, educational, health and economic health benefits

Code Action Due Date **Progress Bar Expected Outcome** Portfolio Owners

	Complete creation of Sport Aberdeen to deliver efficient and effective provision of sports and leisure activities to the City			100%	Patricia Cassidy
Progress		The transfer of Aberdeen City Council's sports facilities to Sport Abe which will enable it to operate and develop the services in an efficie			

Code	Action		Due Date	Progress Bar	Expected Outcome	Portfolio Owners
ECS-SP 05.01b	Implemen for the Cit	nt `Fit for the Future' – Sport and Physical Activity Strategy Sy	31 Mar 2013	10%		Patricia Cassidy
Progress		Fit for the Future, Aberdeen City's Sport and Physical Activity Strate activity in Aberdeen until 2015. The Active Aberdeen Forum will convene next in January 2011 to co learning strategy as a key means by which health and well being ca The team are progressing the benefits to the Sheddocksley pitches Spring 2011. An ongoing review of the funding agreements with loc organisations.	onsider the prior an be improved, agreed as part o	ity based budget and this will be t of the planning g	ing process and sporting further evidenced in the ain from the sale of the (	priorities. Sport is considered within the up and coming HGIOCS self evaluation. Dakbank school site concluding this by

Code	Action	Due Date	Progress Bar	Expected Outcome	Portfolio Owners
	Provide opportunities for children and young people to participate in physica activities and to enable the creation of pathways from school to the wider community	l 31 Mar 2012	0%		David Leng
Progress	5				

Code	Action		Due Date	Progress Bar	Expected Outcome	Portfolio Owners		
ECS-SP 05.01d		e number of activities for all children to get engaged in physical nd sport through Active Schools	31 Mar 2011	0%		Patricia Cassidy		
Progress		Active Schools is a term given to all schools in Scotland that provides pupils with sufficient opportunities to get active to the extent that it makes a positive contribution to their health. The Active Schools Aberdeen Team are responsible for putting in place and driving forward a range of planned activities in both and community settings to help encourage children and young people's participation in the physical activity and sport.						
		Active Schools have a wide range of city wide activities running throughout the year as well as providing opportunities for children to take part in athletics and team sport activities over school in-service days in partnership with local sport facilities.						

Performance Measure	
Collective monthly number of attendances at pools (including at Sport Aberdeen- the Sports trust)	
Report Date Ranges	Analysis/Action
5	

	Value	Long Trend	Short Trend	Status	Total pool admissions were up by over 200 over last month and by 471 attendees over this time last year.
April 2010	57,939			2	This year there have been relatively fewer attendees during the summer months compared to last year and
May 2010	69,483	<b></b>		<u>~</u>	relatively more attendees during the autumn months. Kincorth and Hazelhead Pools continues to experience
June 2010	64,237			2	relatively strong attendance, with Bucksburn, Northfield and the Beach Leisure Centre tracking
July 2010	48,883			2	closely to their 2009/10 levels
August 2010	59,932	1		2	
September 2010	67,910			2	
October 2010	57,245			2	
November 2010	57,453			-	
December 2010					
January 2011					
February 2011					
March 2011					
2010/11	483,082	-	•	2	

Performance Measure

Monthly number of non-pool attendances for Sport Aberdeen (the sports trust)

Report Date Ranges

	Value	Long Trend	Short Trend	Status	The dry facilities operated by Sport Aberdeen continue to grow strongly over last year. Cumulative
April 2010	42,412			2	admissions to trust operated facilities, despite a drop in the summer months, are higher than at this point
May 2010	46,854			2	in the 2009 fiscal year.
June 2010	39,074			2	
July 2010	19,711			2	
August 2010	31,479			2	
September 2010	37,671			2	
October 2010	37,673			2	
November 2010	37,452			2	
December 2010					
January 2011					
February 2011					
March 2011					
2010/11	292,326	-	•	2	

Performance Measure

Monthly number of non-pool attendances for the Aberdeen Sports Village (ASV)

Report Date Ranges

	Value	Long Trend	Short Trend	Status	The dry facilities operated by the Aberdeen Sports Village continue to show strong performance despite
April 2010	45,061		•	<u> </u>	a dip in the summer months and are higher than at this point in the 2009 fiscal year.
May 2010	50,166			<b>~</b>	
June 2010	36,045				
July 2010	38,267			<b></b>	
August 2010	34,717		•	<b></b>	
September 2010	44,220			<b>&gt;</b>	
October 2010	59,633			<b>~</b>	
November 2010	55,514		•	<b>&gt;</b>	
December 2010					
January 2011					
February 2011					]
March 2011					
2010/11	363,623			<u>~</u>	

Performance Measure

Total sports admissions for indoor facilities and pools (Sport Aberdeen and ASV combined)

Report Date Ranges

	Value	Target	Long Trend	Short Trend	Status	Combined admissions to sport facilities operated by
April 2010	145,412	100,296.08	1	•	<b>I</b>	both Sport Aberdeen and the Aberdeen Sports Village continue to outperform targets, despite a dip in the summer months. Admissions are up by 266,579 than
May 2010	166,503	100,296.08	<b></b>		<b>I</b>	figures at this point in the last fiscal year.
June 2010	139,356	100,296.08		•	<b>Ø</b>	
July 2010	106,861	100,296.08			<b>I</b>	
August 2010	126,128	100,296.08		1	<b>Ø</b>	
September 2010	149,801	100,296.08			0	
October 2010	154,551	100,296.08			<b>I</b>	
November 2010	150,419	100,296.08			<b>Ø</b>	
December 2010						
January 2011						
February 2011						
March 2011						
2010/11	1,139,031	802,368.66	-	-	<b>I</b>	

05.02 - Encourage people to making positive choices about their diets and lifestyles

Code	Action		Due Date	Progress Bar	Expected Outcome	Portfolio Owners	
		e health and wellbeing of pupils and staff via continued nt of the Health Promoting Schools initiative	31 Mar 2013	0%		David Leng	
Progress	Progress 63 schools in the City achieved commitment level during academic year 09/10 (equating to all but one who have not), 58 schools achieved commended and 5 achieved excellence.						

Code	Action		Due Date	Progress Bar	Expected Outcome	Portfolio Owners
ECS-SP 05.02b			31 Mar 2013	0%		David Leng
Progress	Promotion of healthy living via libraries - contacts established on a community partners on local library service and potential for joint v					ort Aberdeen. Consultation with

Code	Action	Due Date	Progress Bar	Expected Outcome	Portfolio Owners
1	Implement the requirements of Schools (Scotland) Health Promotion and Nutrition Act 2007	31 Mar 2013	0%		David Leng
Progress	s				

05.03 - E	5.03 - Environmental sustainability							
Code	Action		Due Date	Progress Bar	Expected Outcome	Portfolio Owners		
ECS-SP 05.03a	Encourage	and increase active travel to school	31 Mar 2013	0%		David Leng		
Progress	ogress							

Code	Action	Due Date	Progress Bar	Expected Outcome	Portfolio Owners
ECS-SP 05.03b	Promote healthy travel options	31 Mar 2013	0%		David Leng
Progress					

Code	Action		Due Date	Progress Bar	Portfolio Owners
ECS-SP 05.03c	Increase	he number of Eco-Schools within the city	31 Mar 2013	75%	David Leng
Progress		The Eco-Schools Scotland programme is made up of 7 elements. Ou Eco-Schools award. There are three levels of award - the first two I two years. A school is considered to be a permanent Eco-School on Academy have each gained 3 green flags. Kaimhill, Seaton and Riv achieved their first Green Flag in December 2009. Biodiversity in Focus - Partnership with University of Aberdeen's Na with schools (Bucksburn Academy, St Machar Academy, Oldmachar Secondary schools was held in June 2010.	evels are Bronze and Silver. The ce it has gained its Fourth Green verbank Primary Schools achieved tural History Centre to engage S	top level is the Green Fla Flag - Airyhall, Cults and d their silver Eco Schools econdary pupils in the In	ag award which must be renewed every d Milltimber Primaries and Hazlehead Award in 2010. Hazlewood School ternational Year of Biodiversity. 3 projects

Priority 06 - Community Engagement in Arts, Culture and Heritage

06.01 - Increase the opportunities for all residents and visitors to engage in arts, culture and heritage activities

Code	Action	Due Date	Progress Bar	Expected Outcome	Portfolio Owners
ECS-SP	Develop and implement 'Vibrant Aberdeen' – A Cultural Strategy for	31 Mar 2013	71%		Patricia Cassidy

06.01a	Aberdeen					
Progress		The strategy was launched in Aberdeen University during a cultural Cultural Forum for Aberdeen, aims to provide the strategic framewor objectives which lie behind this. Within this, the strategy presents to order to achieve this vision. The strategy team is working with external funding officers to maxin EU City of Culture. The SOA targets will be reviewed in accordance group. The Lively Cities bid allows for a level of continuing profession work in progress, will provide a framework for achieving planning group.	rk to drive cultu he challenges At mise future initia with the next con nal developmen	re in the city tow berdeen faces in tives in terms of porate SOA revi t which will incre	vards achieving a shared developing culture and t f EU funding, in particula ew by the Strategist rep ease capacity and knowle	vision and meeting the identified he opportunities which must be taken in r those which relate to public space and resenting the sector on the lead officers

Code	Action		Due Date	Progress Bar	Expected Outcome	Portfolio Owners
		ate and evidence the key role culture can play in all aspects uding city regeneration	31 Mar 2013	75%		Patricia Cassidy
Progress         Arts Development have developed a WordPress site and Flicker site the services they provide		- http://artsdev	elopment.wordp	press.com/ - through which	ch to promote case studies and publicise	

Code	Action		Due Date	Progress Bar	Expected Outcome	Portfolio Owners
ECS-SP 06.01c	Engage wi communit	ith hard to reach groups – bring cultural activities to each Y	31 Mar 2013	19%	-	Patricia Cassidy
Progress		The 8th 50+ Festival ran from 13 September to 6 October 2010 as older who live within the City and is funded from the Common Good programme. These included jewellery, printmaking and experiment ' <i>Our Story</i> ' is an innovative year long multi-arts project culminating showcase the wealth of skills, talent and enthusiasm in each of the Cummings Park). 'Our Story' One culminated in the seven regenera complete by 31 March and the exhibition in the Art Gallery studio w National Galleries Scotland Project - This collaborative visual arts pro Council. Partnership is at the heart of the NGS strategy which strive policy. This project aims to produce a community-generated portrait Gallery.	d Fund. A range al iron pour. i in a final high p 7 regeneration i tion areas takin rorkshop will run roject will be a p es to make the r	of participatory profile exhibition neighbourhoods g part in the Inte from May to Jun artnership betwo ational art colled	arts activities were orgar at Aberdeen Art Gallery. (Torry, Seaton, Tillydron ernational Parade on 31 ne 2010. een the National Galleries ction more widely accessi	hised for inclusion into the festival The final 'Our Story Exhibition' will e, Middlefield, Stockethill, Woodside and July 2001. 'Our Story' Two will be s of Scotland (NSG) and Aberdeen City ible as part of its 'Gallery without Walls'

Code	Action		Due Date	Progress Bar	Expected Outcome	Portfolio Owners
			31 Mar 2013	37%		Patricia Cassidy; David Leng
Progress Voices of the Lewis Ches exhibition <i>The Lewis Ches</i> Milligan Rennie and Davi		Voices of the Lewis Chessmen was premiered at Aberdeen Arts Gall exhibition <i>The Lewis Chessmen Unmasked</i> as the stimulus for the c Milligan Rennie and David Goodall, pupils used the current <i>The Lew</i> Recordings of their work are available to visitors both at the gallery	reation of radio	dramas with a Po masked exhibitio	6 class from Charleston F	Primary School. Led by artists Fiona

Museum and Galleries learning and outreach programme for 2011-12 has been drafted. A Resource Pack for Teachers was launched November 2010, evaluation of which is due in April 2011.

Code	Action		Due Date	Progress Bar	Expected Outcome	Portfolio Owners
ECS-SP 06.01e			31 Mar 2013	11%	-	Patricia Cassidy
Progress         Arts Development have developed a WordPress site and Flicker site week. Library Service and Museums and Galleries are each developi					receiving 200 new visitors to the site each	
	Improvements are being made to the library online catalogue in terms of search facilities and quality of records.					

06.02 - Improve the quality and impact of arts, culture and heritage provision across the City

Code	Action		Due Date	Due Date Progress Bar Expecte		Portfolio Owners
ECS-SP 06.02a	Attract major exhibitions to the City		31 Dec 2013	3%		Patricia Cassidy
Progress			cotland/Faroes ir 011 for siting in tegy which it is h	ternationals wer Castlegate. Worl hoped will attract	e supported in kind and on Community Sports H t future funding.	financially by Aberdeen City Council. The lubs as part of the Games Legacy is due
		Work is ongoing to complete the new North Sea Oil and Gas Exhibit	tion at the Mariti	me Museum.		

Code	Action		Due Date	Progress Bar	Expected Outcome	Portfolio Owners
ECS-SP 06.02b	Ensure new and existing venues are fit for purpose and have the capacity for development of cultural activities		31 Dec 2013	7%		Patricia Cassidy
Progress		Two successful performances by a team of 4 players from Scottish touring productions, in addition to consultation programmes, travel photographers in the Media Centre which will also generate income Proposed refurbishment of Beach Ballroom will open opportunities t	ling exhibitions, via commissions	author visits, et s on sales.	c. Exhibition space to be	made available to local artists and

generate savings on heating and lighting.

Media Centre Cafe at Central library will enhance visitor experience to Media Centre and Central Library. Tender documentation currently in progress for provider of cafe services - remit is for a social enterprise run business.

The Museums and Galleries Service successfully secured a grant from Museums Galleries Scotland for phase 1 of the rationalisation and improved documentation of collections project. Phase 1 commenced in November 2010 and is due to conclude November 2011.

Code	Action		Due Date	Progress Bar	Expected Outcome	Portfolio Owners
	Monitor and heritage ac	l evaluate qualitative and quantitative impact of arts, culture and tivities	31 Mar 2013	0%		Patricia Cassidy
Progress	5					

Performance Measure	erformance Measure								
Number of monthly visits t	Number of monthly visits to/usages of council funded or part funded museums - in person								
Report Date Ranges		Analysis/Action							
	Value	14 December 2010 In total, the November 2010 figures were above 2009 performance, particularly at							
April 2010	25,132		•		Aberdeen Art Gallery which had a 26% increase over last year, and the Maritime Museum which had a 5%				

May 2010	26,138		<b>2</b>	increase. Cowdray Hall and the Tollbooth saw numbers on par with 2009 figures, and Provost
June 2010	25,948	 	2	Skene's House saw a 6% decrease in admissions.
July 2010	35,881		2	
August 2010	29,893		2	
September 2010	26,423	 		
October 2010	31,520		<b>2</b>	
November 2010	25,201	 	<b></b>	
December 2010				
January 2011				
February 2011				
March 2011				
2010/11	226,136	 -	2	

06.03 - Development of meaningful and successful partnerships that increase opportunities available to engage in culture, arts and heritage activities

Code	Action		Due Date	Progress Bar	Expected Outcome	Portfolio Owners
		artnership networks and links with both cultural and non odies e.g. tourism	31 Dec 2013	12%		Patricia Cassidy
Progress	Progress The Arts Education Team are the lead partner working with Aberdee music partnership and vision for music for children and young people					

Council and £12,000 Aberdeen City Council.
The Arts Education Team had been awarded £10,000 from the Scottish Arts Council and Children in Scotland to establish a creative learning network in the city. The team has been successful in attracting the maximum amount which can be awarded, and the money will be used to develop new and existing creative learning networks, and to champion the arts, culture and creativity in schools and communities within the context of the Curriculum for Excellence.
Two members of staff were part of the Lord Provosts Delegation that went to Regensburg to celebrate 50 years of the twinning agreement between Regensburg and Aberdeen. As part of the celebration, photographic artwork by the group from Aberdeen was exhibited in the City highlighting partnership working between Arts Development, Aberdeen and Regensburg.
Three members from Aberdeen Potters group went on an exchange to Regensburg Social Initiatives Christmas Market. They travelled to Regensburg in December and sold items on the market.
The 'Common Thread' twinning project was a 6 month long project involving 18 young people aged 14-18 year from Aberdeen, Stavanger, and Regensburg. The aim of the project was to create a contemporary piece of youth theatre to be performed at Aberdeen International Youth Festival.
In 2010 the Museums and Galleries Service worked in partnership with National Galleries Scotland, National Museums Scotland, British Museum, The Royal Collection, National Portrait Gallery, University of Aberdeen, Robert Gordon University, schools and community groups, Arts Education and Arts Development, the Ranger Service, Aberdeen Philatelic Society, the Association of North Sea Cities, Museums Galleries Scotland (MGS), artists, private collectors and individuals to deliver the exhibitions proramme.

Code	Action		Due Date	Progress Bar	Expected Outcome	Portfolio Owners
	Recruitment, development and retention of volunteers to support delivery of cultural, arts and heritage type activities		31 Mar 2013	0%		Patricia Cassidy
Progress	;	Within Arts Development, Community Volunteer sessions have beer opportunities throughout the year and unqualified volunteers have l Library Volunteer Policy group established and developing policy/vo	been supported	to offer sessions		volunteers have been offered

 D6.04 - Enable creative opportunities for practitioners and artists to retain creative individuals within the City
 Due Date
 Progress Bar
 Expected Outcome
 Portfolio Owners

 ECS-SP 06.04a
 Increase opportunities for artists to produce work for artist led social enterprises
 31 Mar 2013
 1%
 Patricia Cassidy

 Progress
 Increase opportunities for artists to produce work for artist led social
 31 Mar 2013
 1%
 Patricia Cassidy

Code	Action		Due Date	Progress Bar	Expected Outcome	Portfolio Owners
ECS-SP 06.04b	Encourage and support artists to produce new and innovative work		<b>31 Mar 2013</b> 23%		Patricia Cassidy	
Progress	Cultural from Abe to active developr Major ar create no Recent fl Educatio	arch and consultation work undertaken as part of Aberdeer Strategy clearly highlighted the requirement to establish a erdeen City Council's Cultural Grant scheme a new public ar ely consult and involve communities in the development of o ment of a public art tool-kit and policy which is reflective of ts participation project with National Theatre of Scotland ar ew artistic work. Focussing on three schools and their comr lash mob performances in the Bon Accord Centre and St Nio n Team and the National Theatre of Scotland. Over 100 sch After the four minute performance, participants immediatel	structure which rt project, 'Art E commissioned pu the wants and r nd Transition Ext nunities, the pro cholas Centre we nool pupils and c	supports the de- ngagement', has ublic art pieces. needs of the city reme Sports Ltd oject will culmina ere part of EXTR community mem	velopment of contempora been developed. This pr This process of communi- and its residents. using the experience of te in a festival of events EME, an interdisciplinary bers surprised crowds of	extreme sports as the inspiration to during March 2011. partnership project led by the Arts

Code	Action		Due Date	Progress Bar	Expected Outcome	Portfolio Owners
			31 Mar 2013	0%		Patricia Cassidy
,		Provide routes into further training to develop a career in dance. En in dance	sure dance artis	ts have access t	o professional level train	ing. Provide access to vocational training

#### 06.05 - Create and celebrate a cultural identity which is recognised locally, nationally and internationally

Code	Action		Due Date	Progress Bar	Expected Outcome	Portfolio Owners
1	Develop a o our unique	cultural programme reflecting the uniqueness of the area exploiting assets	31 Mar 2013	0%		Patricia Cassidy
Progress	5					

Code	Action		Due Date	Progress Bar	Expected Outcome	Portfolio Owners
	Build upon the City	the contribution of arts, culture and heritage to the promotion of	31 Mar 2013	0%		Patricia Cassidy
Progress	5					-

Priority 07 - Helping those with different needs		· · · · · · · · · · · · · · · · · · ·	·
07.01 - Support children and young people through an integrated children	service with single points of access		

Code	Action		Due Date	Progress Bar	Expected Outcome	Portfolio Owners
	Develop, i 2010-13	mplement and deliver Integrated Children's Service Plan	31 Mar 2013	45%		Patricia Cassidy
Progress	;	Integrated Children's Service Plan to be completed by March 2011				

Code	Action		Due Date	Progress Bar	Expected Outcome	Portfolio Owners
07.01b	Raise awareness and provide support to help children, young people, their families and carers access services to meet their individual needs within the requirements of Getting It Right For Every Child (GIRFEC)		31 Mar 2013	0%		Patricia Cassidy
Progress Sup		Support to families in 10 SIMD schools resourced.				-

07.02 - Support vulnerable children to achieve their full potential

Code	Action		Due Date	Progress Bar	Expected Outcome	Portfolio Owners
ECS-SP 07.02a			31 Mar 2013	43%		Patricia Cassidy
Progress	Progress         Support to families in 10 SIMD schools resourced.           Children's Library Service developing support to children and their f Literacy Strategy Group established.		families. Contact	s have been esta	ablished via Early Years F	Partnership and 16+ Network. Schools
Code	Action		Due Date	Progress Bar	Expected Outcome	Portfolio Owners
ECS-SP 07.02b			31 Dec 2010	0%		Patricia Cassidy
Progress	;	Piloting Family Firm approach with Directors and Marriot Group. Est	ablished 16+ Bl	ack Group for po	sitive destinations.	

Code	Action		Due Date	Progress Bar	Expected Outcome	Portfolio Owners
ECS-SP 07.02c			31 Mar 2013	0%		Patricia Cassidy
Progress		Work commissioned by Social Care and Wellbeing to VSA				

Code	Action		Due Date	Progress Bar	Expected Outcome	Portfolio Owners
ECS-SP 07.02d			31 Mar 2013	0%		David Leng
Progress Good		Good progress has been made with implementing the Education (Ac	ditional Suppor	t for Learning)(S	Scotland) Act 2004. This	was validated though the positive

feedback from the INEA HMIE Follow Through Inspection (refer to Appendix 2)

07.03 - Ensure our services and facilities are accessible to all Action Progress Bar Expected Outcome Portfolio Owners Code Due Date ECS-SP Apply Council's strategy on disability access to services and 31 Mar 2013 Charlie Penman 20% 07.03a properties Given limitations of resources, disability access improvements are generally implemented as and when specific needs are identified. Wherever facilities are replaced or Progress redeveloped, these are designed and built to fully meet DDA standards, and whenever possible engagement takes place with relevant disability and access stakeholders.

Code	Action	Due Date	Progress Bar	Expected Outcome	Portfolio Owners
ECS-SP 07.03b	Promote equalities to support the inclusion of minority or disadvantaged groups	31 Mar 2013	50%		Patricia Cassidy
Progress					-

Code	Action		Due Date	Progress Bar	Expected Outcome	Portfolio Owners
ECS-SP 07.03c	Provide affo	ordable, quality childcare places	31 Mar 2013	0%		David Leng
Progress	;					

Priority 08 - Better Performing/Value for Money
---

08.01 - Simplify and standardise service provision targeting resources to the right areas and helping to balance budgets

Code	Action		Due Date	Progress Bar	Expected Outcome	Portfolio Owners
			31 Mar 2013	55%	-	Charlie Penman
Progress		Director and Heads of Service have begun dialogue with Moray, Abdirectly with Shetland Islands Council on potential e-learning/virtua campus. The Service options on virtual campus will take account of	al learning enviro	nment with a vie	ew to embedding joint ap	proaches to e-learning in the senior

The Strategy Team is currently working with colleagues in Aberdeenshire council to consider both projects and longer term options for the future delivery of cultural services, including regional intelligence gathering and the implementation of How Good is our Culture and Sport.

Code Action	Action		Progress Bar	Expected Outcome	Portfolio Owners	
			50%		Charlie Penman	
-	The service continues to extend the devolvement of areas of responsibility to schools and community learning and development establishments. Work is ongoing to devolve the following budgets to establishments in the course of 2011: Schools - pupil support assistants, technicians, school support employees and nursery nurses; Community Learning & Development - full time professional workers and support employees.					

Code	Action		Due Date	Progress Bar	Expected Outcome	Portfolio Owners
ECS-SP 08.01c			31 Mar 2013	30%		Charlie Penman
Progress	5	Education, Culture and Sport support staff have been supporting th undertaking visits to establishments. Twenty six educational establi use of e-financials and Infosmart. To address the requirements for in November and December 2010 covering use of Collaborative Plan November, each session lasting 3 hours. 111 establishments were theld in January to ensure that all those who wished to attend the su availability of the PC suite. In addition to these organised sessions assistance is at hand to guide them through the financial systems. can be developed across the Directorate, providing assistance and Corporate Governance have identified an additional staffing resour 18 January 2011, Collaborative Planning sessions have been schedu	shments have b r additional supp nning, e-financia argeted and to upport sessions , the drop-in cer It is anticipated guidance when r ce to assist with	een visited since oort required in s Is and Infosmari date, 70 establis have been accor itre has also bee d that on comple needed. the support pro	August 2010 with one to schools and community co t systems. 109 staff have hments have been repre- nmodated. Dates are yet n available for any memi- tion of this programme co	o one support being given primarily in the entres a series of sessions have been held e attended across 17 sessions since 16 sented. A further series of sessions will be to be confirmed, dependent on ber of staff wishing to book a slot - of additional support, peer support groups

Code	Action		Due Date Progress Bar		Bar Expected Outcome	Portfolio Owners
ECS-SP 08.01d			31 Mar 2013	5%		Charlie Penman
Progress	3	The Education, Culture and Sport Directorate has engaged in priorit options have been developed up to November/December 2011. Lea the 2011/12 Budget. Finance and Resources Committee recently agreed as part of the pr conduct a review of sports and cultural commissioned organisations timescales for the individual reviews and will lay out further issues working group.	id officers will co riority based bud s. The business p	mplete business geting exercise lan for this will	cases for all service opti a root and branch review be completed by mid Jan	on by February 2011 for consideration for of organisations. The Strategy Team will uary 2011 and will articulate both

Code	Action		Due Date	Progress Bar	Expected Outcome	Portfolio Owners
			31 Mar 2013	50%		Charlie Penman
Progress					5 ,	

08.02 - Encourage and maximise use of online resources for all

Code	Action		Due Date	Progress Bar	Expected Outcome	Portfolio Owners
ECS-SP 08.02a	Enable public internet access in council facilities within communities		31 Mar 2013	1009		Patricia Cassidy
Progress		WiFi Network in Libraries - Library members can now use their lapt Library, Aberdeen Art Gallery, Airyhall Library, Cove Library, Dyce I and Torry Library				

Code	Action	Due Date	Progress Bar	Expected Outcome	Portfolio Owners
ECS-SP 08.02b	Promote the benefits of single source access to Council information	29 Mar 2013	0%		Patricia Cassidy
Progress	5				

Code	Action	ction		Progress Bar	Expected Outcome	Portfolio Owners
ECS-SP 08.02c	Enable cu	stomer self service	31 Mar 2013	16%		Charlie Penman
Progress		Online library registration implemented - 211 registrations processe with Accord and Legal colleagues to establish requirements for rete Previous work done with colleagues in Service Design and Developr these include the School Clothing Grant and Educational Maintenan- these forms to be completed and submitted online – they require to person. Work is still being done by the e-government team on the i waiting on the supplier to set it up. There are currently two comple- The first batch of work is going to be internal HR forms, such as lead forms for Blue/Green Badge parking. The planned 'package' of work	ntion of registra nent has resulte ce Allowance ap be accompanie mplementation te forms on the ve requests, tra	tion as part of red d in a number of plication forms, a d by documenta of the forms pack internal server (in vel requests, eve	eview and updating of Lib forms being made avail and School Placing Reque ry evidence to support th kage, particularly in rega not live) for Fault Reporti e test forms etc and for t	rary Management Rules able online for downloading. Examples of est forms. It is not possible however for the application which is often done in rd to the payments module, which we are ng and the Accord Card top-up service. he external website the first in line are

08.03 - Demonstrate our commitment to continuous improvement

Code	Action	Action		Progress Bar	Expected Outcome	Portfolio Owners			
ECS-SP 08.03a	Engage with service users to determine if expectations are being fulfilled and improve customer satisfaction		31 Mar 2013	8%		Charlie Penman			
Progress		schools to engage the views of pupils to help inform their own self e	as part of our work to develop the Learning Strategy. Our pupils survey offers the opportunity for n self evaluation. Library and Information Service to consult with current and potential library users on n place to evaluate library taster sessions and events; Review customer comment procedures with a						
Code	Action		Due Date	Progress Bar	Expected Outcome	Portfolio Owners			
ECS-SP 08.03b	Demonst	onstrate effective self evaluation		25%		Charlie Penman			
postings cons a new approa the theme of The quality o and validated		The Education, Culture and Sport Snapshot Day generated an extree postings consisting of photographs and very inventive slideshows and a new approach to self evaluation. Snapshot 2 during the month of the theme of 'Celebration'. The quality of the education service and educational psychology ser and validated in the published HMIE Follow Through Inspection report and Sport on a shared basis with Aberdeenshire Council in early 20	nd videoclips. Th December 2010 rvice self-evalua prts (refer to Ap	ne event was an provides an opp tion was praised	excellent example of bes portunity for service prov during the recent follow	t practice, showcasing what we do and is iders and users to capture activities under -through inspection in September 2010			
Code	Action		Due Date	Progress Bar	Expected Outcome	Portfolio Owners			
ECS-SP 08.03c	Effective n qualitative	nonitoring and reporting of performance against quantitative and measures	31 Mar 2013	27%		Charlie Penman			
Progress		Improvements to internal performance monitoring and reporting us performance reporting using Covalent began in July 2010 and has coutcomes and measures begins in January 2011.							

Code	Action		Due Date	Progress Bar	Expected Outcome	Portfolio Owners
ECS-SP 08.03d	Develop and implement a cross directional integrated approach to quality improvement, quality assurance and continuous improvement		31 Mar 2013	33%		Charlie Penman
08.03d improven		Quality improvement takes places in all aspects of the EC&S Service Library and Information Services, INEA2 follow-through for our edu schools, services, learning communities and pre-school partner prov introduction of How Good is our Culture and Sport. Our plans for 20 preparation for How Good is our Council and the development of mo participants.	cation service and the b viders and the b 011 include a co	nd educational pa eginnings of self -ordinated and s	sychology services, HMIE evaluation in our Culture systematic approach to se	and Care Commission inspections across and Sports Services following the elf evaluation throughout the Service in

Priority 09 - Skilled and Trained Staff

09.01 - Skilled workforce with the knowledge, understanding and expertise required to carry out their duties

Code	Action		Due Date	Progress Bar	Expected Outcome	Portfolio Owners	
ECS-SP 09.01a	Demonstr	ate effective leadership at all levels	31 Mar 2013	0%		Charlie Penman	
Progress	5	Our Leadership Strategy and Policy are in draft form. Leadership d	priority for us a	nd we encourage leaders	at all levels throughout the organisation.		
Code	Action		Due Date	Progress Bar	Expected Outcome	Portfolio Owners	
ECS-SP 09.01b		and deliver comprehensive, high quality professional nent programmes	31 Mar 2013	20%		Charlie Penman	
Progress	5	CPD events for teachers which took place during school session 200 CPD programmes for teaching staff has been closely matched to the start of the school session. A similar approach now needs to be take programme of appropriate development opportunities is available to	e needs of estab en to capture th	lishments and in	dividuals, through a deta	iled audit of CPD needs carried out at the	
Code	Action		Due Date	Progress Bar	Expected Outcome	Portfolio Owners	
ECS-SP 09.01c	Develop	an enabling culture throughout the workforce	31 Mar 2013	56%		Charlie Penman	
Progress	Action	Staff are actively encouraged to take ownership of their own develor to a 'negotiated development' day, when staff are encouraged to pl could be undertaken by individual staff members to pursue their ow CPD Team on a national review of professional review and developm increasing active participation in the PRD process.	an their own act vn development	ivities to meet the needs are provid eachers; this wil	neir personal developmer led through Glow. We are I result in a revised policy	nt needs. Examples of activities which e working with colleagues in the National	
ECS-SP (		Develop a service Workforce Strategy and Action Plan	31 Dec 2010		Expected Outcome	Charlie Penman	
EC3-5P (				10%	-		
Progress		A strategic workforce planning group for the ECS Service has been established. Discussions to date have focussed on the role and remit of the group which include the development of a workforce strategy and action plan. The decision was taken to delay work on these documents until after the final decision has been made on the Council's Five Year Business Plan and Priority Based Budgeting exercise, as these are likely to have significant implications for the workforce which will need to be supported by an appropriate workforce strategy.					
	0 - Working						
10.01 - Improve joint working between the Council and its Partners to provide an inclusive approach to service delivery for children, families and communities							
Code	Action		Due Date	Progress Bar	Expected Outcome	Portfolio Owners	
ECS-SP 10.01a	Identify s and best	ervices where shared service delivery will achieve better outcomes value	29 Mar 2013	0%		Patricia Cassidy	
Progress	5				·	•	
Code	Action		Due Date	Progress Bar	Expected Outcome	Portfolio Owners	

ECS-SP 10.01b	Improve cro	oss directorate working to deliver integrated services and impacts	31 Mar 2013	0%		Annette Bruton; Patricia Cassidy; David Leng; Charlie Penman	
Progress							
Code	Action		Due Date	Progress Bar	Expected Outcome	Portfolio Owners	
ECS-SP 10.01c			31 Mar 2013	10%		Patricia Cassidy; Charlie Penman	
Progress		Information Services are represented on Learning Partnerships; Library Working Groups and External Working Groups e.g. Migrant Alliance, LocScot, Ancestral Tourism. The Strategy team are working with external funding officers to consider joint EU funding options which support the work on the Open Space strategy and other environmental projects. The culture and leisure stakeholders working group will meet to consider it's future role in the context of the priority based budgeting exercise in January 2011.					
Code	Action		Due Date	Progress Bar	Expected Outcome	Portfolio Owners	
ECS-SP 10.01d		felong Learning, Culture and Active Aberdeen Forums to neir impact and capacity to improve outcomes	31 Mar 2013     66%       Patricia Cassidy				
		Review and development of Active Aberdeen Forum will be underta Review and development of the Culture Form will be undertaken as	•	·			

# Appendix 2: HMIE follow-through reports on the education services and the educational psychology services, December 2010

# **Education Services**

A report has been published on the Aberdeen City Council education service following a visit from HM inspectors.

The report outlines the significant changes and considerable progress since the last inspection in 2007. Inspectors highlight the high level of openness and positive partnership-working during the inspection process in June and September 2010.

HMIE praises the strong and energetic leadership shown by the director and notes that the senior team has successfully fostered a positive collegiate culture.

The report states that the clear and agreed educational vision and strategy – along with the more stable financial position and significant structural changes – had all served to improve council services. Inspectors praise the self-evaluation report prepared by the authority, which showed how improvements had been made in line with the original main points for action in May 2007, and agreed with the evaluations across six themed areas. Their report finds:

- · very good progress in achievement;
- good progress in early years;
- · satisfactory progress in additional support needs and inclusion;
- · satisfactory progress in attainment;
- satisfactory progress in quality improvement approaches;
- steady enhancements to the curriculum;
- good, effective and innovative partnerships.

The report says the City Council has a range of key strengths, including the achievements of children and young people, the commitment of elected members to improve learning, strong leadership and vision of senior officers, and effective and creative partnerships.

HMIE points to a range of improvements since the original inspection, which are having positive impacts for learners across Aberdeen.

Highlights include:

- **Early years**: effective partnership working through the Early Years and Childcare Partnership; a strong focus on quality assurance and increasingly positive inspection reports of local authority nurseries; workforce improvements and CPD are resulting in improved outcomes for children.
- Additional support needs (ASN) and inclusion: HMIE recognises the pace of progress has been slower than expected but highlights the strong commitment to inclusive practice; children and young people with ASN are successfully included in city-wide activities, including the Active Schools team.

- Attainment and achievement: HMIE emphasises the clear focus on raising attainment and the challenge from the directorate, senior managers and elected members for schools to improve; increases in performance at primary level and some improvements at secondary; a stronger commitment to continuous improvement and more positive links between quality improvement officers and schools.
- Quality improvement: HMIE notes a more rigorous and proportionate approach to quality improvement, which has been welcomed by headteachers, and recognises the recent success in reducing exclusions
- Curriculum: HMIE points to steady progress in the development of Curriculum for Excellence since 2007 and a more coherent approach to curriculum planning; the report finds that staff would welcome more opportunities for joint working and curriculum collaboration.
- **Partnerships**: HMIE recognises the strong strategic drive from the director to enhance partnership working at both local and national levels.

The report points out that the education directorate has secured improvements in important areas and has already made significant contributions to the priorities of the council.

The City Council and HMIE have agreed the following areas for action:

- raise attainment and increase expectations in order to improve the life chances of all young people;
- further develop leadership at all levels in taking forward Curriculum for Excellence;
- implement the significant improvements identified in the city-wide review to better support the needs of all children and young people, particularly those with social, emotional and behavioural needs

# Further information is available at:

# ECS Self evaluation report September 2010

http://www.aberdeencity.gov.uk/SchoolsColleges/scc/scc hmie reports.asp ECS Service Plan

http://www.aberdeencity.gov.uk/nmsruntime/saveasdialog.asp?IID=30704&sID=13 695

# Aberdeen Learning Strategy

http://www.aberdeencity.gov.uk/nmsruntime/saveasdialog.asp?IID=23316&sID=89 83

#### **Educational Psychology Services**

A report has been published on the Aberdeen City Council educational psychology service following a visit from HM inspectors.

The report outlines the significant improvements and considerable progress since the last inspection in 2007.

HMIE praises the improvements in practice and notes many positive examples of where the service has improved outcomes for children and young people, for example in training teachers in Solution Orientated Approaches.

Inspectors also note very good practice and further improvements in Person-Centred Planning, together with positive contributions to the wider community. HMIE points to a range of creative initiatives that are having a positive impact on vulnerable children and young people.

The report also states that well-deployed posts and clear roles and responsibilities have resulted in better leadership across the whole service.

Inspectors re-visited the service in September 2010 and evaluated the progress made in responding to the main points for action contained in the original report. They found:

- very good progress in extending the role of the service through contributions to professional development and to research within the authority; this includes a growing portfolio of training and high-quality reports of research;
- good progress in improving partnerships with schools and external agencies, including good use of service level agreements and the development of strategic services;
- a good start in improving procedures for planning for improvement and monitoring performance, with clear roles and responsibilities in relation to continuous improvement;
- the service is beginning to improve service delivery through better consultation with stakeholders on what works and what needs to be improved; this also includes seeking young people's and parent's/carers views, along with those of external stakeholders.

The report states that, since the original inspection, the EPS service has made significant improvements in its delivery of training and research and in their service delivery to schools. HMIE also felt that improvements to planning and stakeholder engagement were a good start and should continue to be developed.

### Appendix 3: Neighbourhood Community Action Plan achievements from March to September 2010

Neighbourhood Cluster	Total Actions For This Period	Actions	Delivered		Partially vered	Actions Not Delivered		
		Number	%	Number	%	Number	%	
Kingswells, Bucksburn and Dyce	58	35	60%	22	38%	1	2%	
Danestone, Denmore, Old Machar, Balgownie and Donmouth	49	26	53%	21	43%	2	4%	
Cummings Park, Heathryfold, Middlefield and Northfield	48	36	75%	11	23%	1	2%	
Hazlehead, Mastrick, Sheddocksley and Summerhill	50	29	58%	19	38%	2	4%	
Braeside, Mannofield, Broomhill, Seafield and Garthdee	15	10	67%	5	33%	0	0%	
Cove, Kincorth, Leggart, Nigg and Torry	11	7	64%	3	27%	1	9%	
Culter, Cults, Bieldside and Milltimber	4	3	75%	1	25%	0	0%	
Ashgrove, Midstocket, Rosemount and West End	2	1	50%	0	0%	1	50%	
George Street, City Centre, Hanover and Ferryhill	6	5	83%	0	0%	1	17%	
Tillydrone, Old Aberdeen, Seaton and Froghall/Powis/Sunnybank	17	10	59%	7	41%	0	0%	
Woodside, Hilton and Stockethill	12	7	58%	4	33%	1	8%	
City Total	272	169	62%	93	34%	10	4%	

#### Appendix 4: Leaver Destinations for 2009/10

#### **Briefing Synopsis:**

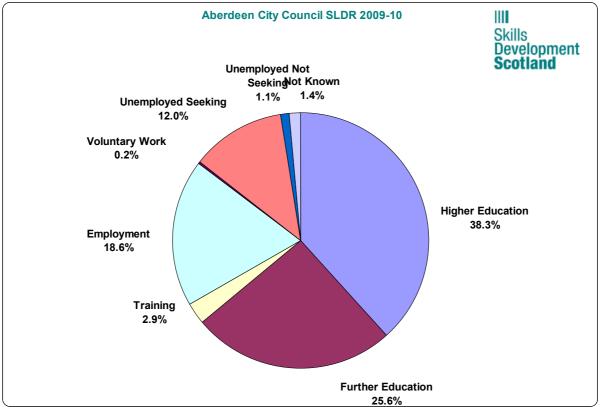
This briefing provides a summary of information on leaver destinations for 2009-2010. Skills Development Scotland (SDS) supplies information on the destinations of school leavers (SLDR), at an individual level, to the Scottish Government's Education Analytical Services Division. This return is based on a follow up of young people who left school between the 1st of August 2009 and the 31st of July 2010. The exercise was carried out during the month of September 2010 and produces a snapshot of destinations as at the 2nd October 2010.

Please note: the data has undergone a robust matching & validation process. Only leavers from publicly funded secondary schools, who will be included in the Scottish Government's publication: Destinations of Leavers from Scottish Schools: 2009/10, are included in the analysis below.

The main point of contact for this briefing note is: John Cairns, 16+ Learning Choices Co-ordinator (☎ 01224 814787 ℃ jocairns@aberdeencity.gov.uk)

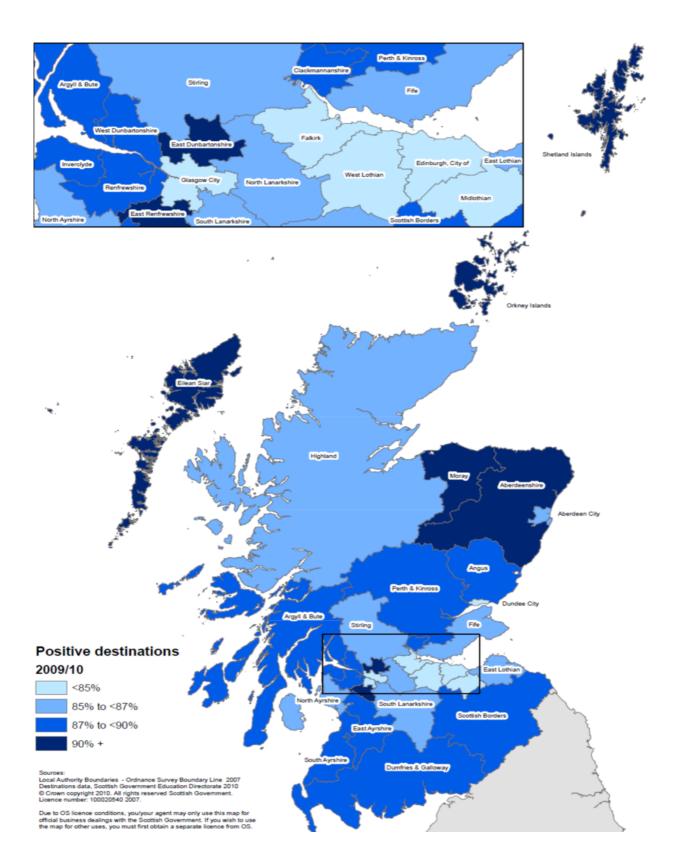
#### Data Presentation and Analysis:

Graph 1 Aberdeen City Council School Leaver Destinations Report 2009-2010



- As outlined in Graph 1 overleaf, the number of school leavers in the city moving into a positive destination has increased over the last year from 82.7% to 85.6%, although lower than the national average of 86.8%. The City figure compares well with our comparator authorities average of 85.8%. Aberdeen City is ranked 4<sup>th</sup> out of the 6 comparator authorities for this measure. Please also refer to Map 1 Destinations of School Leavers in Scotland for additional national comparisons.
- 10 out of our 12 secondary schools have demonstrated an increase in positive destinations compared to 2008/09, including 2 secondary schools in areas of deprivation. Positive destination values in secondary schools ranged between 74% and 94.9%.
- The number of young people who are in the 'Unknown' category has fallen from 4% to 1.4% which is still higher than the national figure of 0.6% but is a considerable improvement and evidence that our MCMC partnership approach is having a positive impact on some of our most vulnerable young people.
- There has been an increase in the number of young people entering Higher Education(HE), Further Education(FE), Training placements, Employment & Volunteering, 1516 young people compared to 1431 in 2008-2009. The numbers entering Higher and Further Education in Aberdeen increased from 61.4 to 63.8% in 2009-2010, higher than the national average of 62.8%. HE and FE destination values in secondary schools ranged between 46.5% and 83.7%.
- The proportion of young people entering employment remained stable in Aberdeen and nationally at 18.5%, a reflection of the current difficult economic climate.
- The proportion of young people classified as unemployed and seeking employment reduced slightly and is now 12%, slightly higher than the national figure of 11.3%. The proportion classified as unemployed and not seeking employment increased very slightly to 1.1%, with small numbers causing fluctuations. This is still lower than the national figure of 1.3%. Unemployment values in secondary schools ranged between
- There is evidence that more young people in Aberdeen are choosing to remain at school. Staying on at school provides pupils with the opportunity to engage in wider learning and to attain more and higher qualifications which can be used to increase their options on leaving school. Staying-on in school past the minimum leaving age is a good indicator that a young person will enter a positive destination upon leaving school. Staying on rates in Aberdeen increased at both S5 and S6 in 2009-2010. The S4 to S5 staying on rate increased by 6% to 65%, still lower than the national staying on rate of 83%. The S5 to S6 staying on rate increased by an impressive 24% to 62%, significantly higher than the national staying on rate of 54%.

### Map 1. Destinations of School Leavers in Scotland: Percentage going to Positive Destinations, 2009/10.



#### Appendix 5: Adult Learning achievements from January to June 2010

# In the period January 2010 to June 2010, there were 2163 individual participants accessing Adult Learning provision, and 2779 enrolments on 364 courses. Of these, there were:

- 343 (12%) enrolled on activities that improve literacy and numeracy
- 193 (7%) enrolled on activities that prepared them for further training or college
- 299 (11%) enrolled on activities that improve employability
- 259 (9%) enrolled on that support them to become more active in the local community.
- 936 (34%) enrolled on activities that improved their confidence
- 404 (15%) enrolled on activities that improve parenting skills (to help support children with learning)
- 299 (11%) enrolled on activities in Family Learning (organised by the Family Learning Team)
- 327 (12%) enrolled on activities living in Aberdeen in most deprived 15% of Scottish datazones

## 611 participants have returned evaluations of their learning. They report that as a result of their involvement:

- 66 (11%) thought their readiness for further learning had improved
- 266 (44%) thought their reading, writing and number work had improved
- 434 (71%) thought their confidence had improved
- 248 (41%) thought their parenting had improved (better prepared to help children with learning)
- 406 (66%) thought course had fully or partly achieved stated aims
- 146 (24%) thought their employability had improved
- 335 (55%) participants stated that the course had made a difference to their life
- 465 (76%) participants responded that their knowledge and skills had improved

#### Summary Data (Based on 2163 individual participants

Participants by provider:

Provider	Participants	Enrolments
CL&D (Adult		
Learning)	1576	1918
CL&D (Literacies)	343	408
FE College*	297	389
Voluntary Sector	11	11
Other Partner	4	4
Other	49	49
TOTAL	2163	2779

\*significantly underreported (difficulties in obtaining participant data from College).

#### Ethnic Origin

Ethnic Origin	Participants	%
African	17	1%
American	5	0%
Arabic	19	1%
Asian Bangladeshi	14	1%
Asian Chinese	17	1%
Asian Indian	5	0%
Asian Other	29	1%
Asian Pakistani	4	0%
Australasian	3	0%
Caribbean	1	0%
European English	58	3%
European Irish	10	0%
European Northern Irish	2	0%
European Other	108	5%
European Scottish	1318	61%
No Ethnic Declaration	528	24%
Other Ethnic		
Background	25	1%
TOTAL	2163	100 %

#### <u>Gender</u>

Gender	Participants	%
Female	1572	73%
Male	540	25%
No		
declaration	51	2%
Total	2163	100%

#### <u>Age</u>

Age	Participants	%
Under 16	4	0%
16 - 24	135	6%
25 - 39	598	28%
40 - 49	299	14%
50+	969	45%
No		
declaration	158	7%
Total	2163	100%

Neighbourhood	Datazone Area	Participants	%
City Centre (C12)	S01000098	8	0%
Cummings Park			
(N11)	S01000181	9	0%
Cummings Park	004000400	10	4.07
(N11)	S01000189	13	1%
George Street (C8)	S01000135	3	0%
Mastrick (N13)	S01000148	13	1%
Middlefield (N8)	S01000198	15	1%
Middlefield (N8)	S01000208	19	1%
Middlefield (N8)	S01000209	37	2%
Northfield (N10)	S01000193	11	1%
Northfield (N10)	S01000196	14	1%
Seaton (C3)	S01000179	7	0%
Seaton (C3)	S01000207	6	0%
Stockethill (C6)	S01000157	10	0%
Tillydrone (C1)	S01000195	10	0%
Tillydrone (C1)	S01000203	13	1%
Tillydrone (C1)	S01000211	16	1%
Tillydrone (C1)	S01000217	11	1%
Tillydrone (C1)	S01000219	8	0%
Torry (S8)	S01000052	5	0%
Torry (S8)	S01000055	17	1%
Torry (S8)	S01000057	10	0%
Torry (S8)	S01000060	12	1%
Torry (S8)	S01000071	17	1%
Torry (S8)	S01000074	17	1%
Woodside (C4)	S01000194	10	0%
Woodside (C4)	S01000199	9	0%
Woodside (C4)	S01000210	7	0%
Total		327	15%

#### DECEMBER 2010 UPDATE

#### Summary

Closing the Gap priorities include:

- Building strong, safe and attractive communities
- Getting people back to work
- Improving health
- Raising educational attainment, and
- Engaging young people

The above themes are inter-related and the objective of raising educational attainment cannot be seen as stand-alone. Schools alone cannot make the changes required to address inequalities in educational outcomes in Aberdeen. School performance is only one part of the picture. Research from the Joseph Rowntree Foundation estimated that only 14% of the variation in individual achievement is, in fact, attributable to school factors. Whilst effective schools do make a difference to outcomes, children and young peoples' social and economic circumstances are the most important factors in explaining their examination results. The issues are best addressed through community planning to secure require action by a range of partners.

#### Data analysis

General data on deprivation in Aberdeen shows that the City is amongst the most divided in Scotland in relation to outcomes for communities between affluent areas and deprived data zones. Three domains (health; education, skills and training and housing) show relatively high numbers in the worst 20% in Scotland.

The Number of deprived datazones rose from 28 in the Scottish Index of Multiple Deprivation 2009 (SIMD) 2006 to 40 in SIMD 2009. Along with North and South Ayshire, Aberdeen had one of the highest increased in deprived datazones for this domain. The deprived datazones in the Education, Skills and training domain are mainly located in the St Machar Academy and Northfield Academy catchment areas, with each having 16 data zones among the most deprived 15% in Scotland. The table below outlines the location of the other 8 deprived data zones:

			,	J
Secondary	MD 0-5% in	MD 5-10% in	MD 10-15% in	All datazones
School Zone	Scotland	Scotland	Scotland	in MD 0-15%
St Machar	3	9	4	16
Northfield	2	5	9	16
Torry		1	4	5
Kincorth		1	1	2
Aberdeen			1	1
Grammar				
Total	5	16	19	40

#### Table 1: Most deprived data zones in Education, Skills and Training domain

It is also recognized that, whilst there is a concentration of disadvantage in particular geographic zones, some individuals and groups outwith these zones also experience exclusion, disadvantage and poor access to services. Consideration also needs to be given to exclusion in relation to race, inequality, sexual orientation, culture and

belief. Inequality in educational outcomes therefore needs to be considered across the City as part of the wider approach to building a whole city regeneration strategy.

Since the last SIMD report in February 2010, the school census data has been collected and matched at an individual pupil level to each data zone and decile.( decile1 being the 10% most deprived areas in Scotland upto decile 10 the least deprived). Pupil level data has been analyzed by school to produce the tables and charts below. This shows the distribution of pupils in each school by the datazone and respective decile. NB the data includes pupils who live in Aberdeenshire but attend City schools.

•	, j		SIMD	Deciles	3,					
Name	1	2	3	4	5	6	7	8	9	10
Aberdeen Grammar	3%	3%	6%	2%	13%	6%	2%	6%	8%	51%
School										
Bridge Of Don Academy	3%	3%	2%	1%	1%	9%	7%	17%	37%	19%
Bucksburn Academy	7%	3%	4%	7%	11%	5%	20%	6%	21%	15%
Cults Academy	0%	0%	0%	0%	0%	3%	9%	8%	16%	64%
Dyce Academy	1%	1%	2%	1%	2%	5%	26%	17%	36%	9%
Harlaw Academy	3%	8%	16%	9%	12%	3%	4%	6%	8%	30%
Hazlehead Academy	5%	5%	29%	9%	14%	0%	3%	2%	5%	28%
Kincorth Academy	1%	0%	13%	8%	14%	9%	12%	11%	17%	15%
Northfield Academy	22%	22%	35%	10%	10%	0%	0%	0%	0%	0%
Oldmachar Academy	1%	1%	1%	0%	1%	4%	1%	8%	24%	59%
St Machar Academy	35%	13%	16%	11%	9%	4%	4%	3%	4%	2%
Torry Academy	16%	43%	12%	9%	3%	7%	2%	2%	2%	3%
Aberdeen City	8%	7%	11%	5%	8%	4%	7%	7%	14%	28%
Secondary										

#### Pupil distribution by SIMD and school (Secondary)

#### Pupil distribution by SIMD and school (Primary)

		SIMD Deciles												
Name	1	2	3	4	5	6	7	8	9	10				
Abbotswell	1%	0%	37%	18%	10%	22%	10%	0%	0%	0%				
School														
Airyhall School	0%	1%	1%	0%	1%	0%	1%	1%	2%	93%				
Ashley Road	1%	1%	3%	1%	3%	1%	2%	6%	3%	81%				
School														
Braehead School	1%	0%	1%	1%	0%	13%	9%	11%	25%	38%				
Bramble Brae	40%	43%	12%	2%	1%	0%	0%	1%	0%	0%				
School														
Broomhill School	1%	0%	5%	3%	5%	4%	4%	7%	28%	44%				
Bucksburn	4%	2%	6%	14%	9%	2%	55%	1%	8%	0%				
School														
Charleston	0%	1%	2%	0%	1%	0%	1%	4%	45%	46%				
School														
Cornhill School	2%	11%	19%	33%	23%	4%	1%	7%	0%	0%				
Culter School	0%	0%	0%	0%	0%	0%	29%	25%	16%	30%				
Cults Primary	0%	0%	0%	0%	0%	5%	3%	2%	14%	76%				
School														
Danestone	0%	1%	1%	1%	0%	1%	5%	5%	3%	86%				
Primary School														

					SIMD	Deciles				
Name	1	2	3	4	5	6	7	8	9	10
Dyce Primary	0%	1%	1%	1%	1%	8%	45%	4%	27%	12%
School										
Fernielea School	5%	7%	46%	19%	14%	0%	0%	7%	0%	1%
Ferryhill School	0%	8%	13%	3%	6%	3%	4%	12%	9%	41%
Forehill School	0%	0%	0%	0%	0%	1%	0%	2%	69%	27%
Gilcomstoun School	4%	10%	24%	5%	28%	3%	6%	4%	9%	7%
Glashieburn School	0%	0%	1%	2%	1%	2%	1%	7%	7%	80%
Greenbrae School	1%	0%	0%	0%	0%	27%	0%	1%	20%	51%
Hanover Street School	3%	15%	16%	20%	29%	3%	7%	3%	1%	2%
Hazlehead Primary School	1%	0%	27%	3%	9%	0%	9%	8%	8%	35%
Heathryburn School	27%	25%	32%	2%	14%	0%	0%	0%	0%	0%
Holy Family RC School	5%	18%	37%	16%	8%	0%	0%	10%	4%	2%
Kaimhill Primary School	1%	1%	39%	12%	33%	0%	9%	0%	2%	3%
Kingsford School	7%	3%	40%	19%	30%	0%	0%	0%	2%	0%
Kingswells Primary School	0%	0%	0%	0%	0%	0%	10%	1%	38%	50%
Kirkhill School	1%	2%	17%	20%	45%	4%	5%	1%	3%	1%
Kittybrewster School	51%	11%	10%	7%	4%	2%	3%	9%	1%	3%
Loirston School	0%	1%	1%	1%	1%	1%	24%	25%	27%	20%
Manor Park School	86%	6%	7%	0%	1%	0%	0%	0%	0%	0%
Middleton Park School	1%	1%	0%	0%	2%	1%	0%	43%	22%	30%
Mile End School	2%	1%	3%	2%	15%	3%	1%	3%	17%	52%
Milltimber School	0%	0%	0%	0%	0%	0%	0%	4%	3%	92%
Muirfield School	9%	19%	46%	19%	5%	0%	0%	0%	0%	1%
Newhills Primary School	2%	2%	2%	10%	39%	2%	30%	1%	11%	1%
Quarryhill School	2%	8%	44%	18%	27%	0%	0%	1%	0%	0%
Riverbank School	53%	35%	1%	0%	0%	0%	2%	0%	8%	0%
Scotstown School	1%	5%	0%	0%	0%	15%	3%	13%	44%	19%
Seaton School	12%	60%	0%	0%	7%	12%	0%	4%	5%	1%
Skene Square School	4%	14%	16%	8%	11%	23%	2%	9%	6%	8%
St Joseph's RC School	4%	7%	6%	3%	10%	6%	5%	4%	11%	43%
St Peter's RC School	22%	24%	4%	1%	9%	8%	3%	3%	18%	9%
Stoneywood School	1%	2%	0%	10%	4%	31%	11%	5%	31%	4%

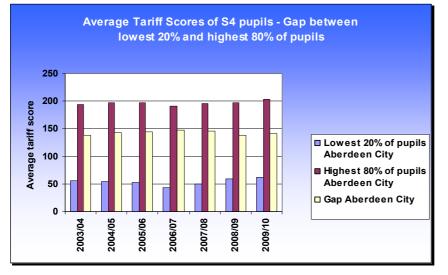
	SIMD Deciles											
Name	1	2	3	4	5	6	7	8	9	10		
Sunnybank School	10%	10%	43%	6%	5%	2%	5%	3%	13%	4%		
Tullos School	36%	46%	12%	5%	1%	0%	0%	0%	0%	0%		
Walker Road School	15%	43%	23%	9%	0%	8%	0%	0%	1%	0%		
Westpark School	18%	17%	57%	3%	4%	0%	1%	1%	0%	0%		
Woodside School	39%	5%	14%	16%	11%	3%	9%	1%	1%	1%		
Primary City Total	9%	9%	13%	6%	8%	4%	6%	5%	12%	26%		

Data analysis and research at national level reveals that:

- There is no significant upward or downward trend in the average tariff scores of the highest 80% in Aberdeen, Scotland or Comparator authorities<sup>1</sup>
- There is no significant upward or downward trend in the average tariff scores of the lowest 20% in Aberdeen, Scotland or Comparator Authorities

An analysis of the latest tariff scores for Aberdeen for 2009/10 shows that:

# Graph 1: The gap between lowest attaining 20% and highest attaining 20 of pupils (pre-appeal) (Source: HMIE)



In developing a whole city closing the gap strategy, it is important to acknowledge the other factors associated with deprivation and educational attainment and the particular characteristics of the lowest attaining 20%:

Other factors:

- Personal factors such as additional support needs, health and literacy problems
- Family circumstances e.g low income, parental educational attainment and aspirations
- Social factors e.g lower cultural or social capital, less opportunities for out of school activities
- Many children living in deprivation experience a combination of multiple risk factors

<sup>1</sup> Comparator authorities are: Edinburgh, Dundee, South Ayrshire, Argyll & Bute, Renfrewshire

Characteristics:

- A higher proportion of males than in the population as a whole
- Over twice the proportion of pupils registered to take free meals
- A higher proportion of looked after children
- A higher proportion of children with undeclared ethnicity
- A higher proportion of pupils recorded as having an Individualised Educational Programme (IEP)

An HMIE report in 2006<sup>2</sup> identified five broad characteristics of those schools that performed effectively in raising educational attainment and achievement for all pupils. These were:

- Teaching that provided the highest quality learning experiences
- Leadership and a shared mission
- Partnerships that included those with parents and families
- Reflection on practice that values people
- Ethos of ambition/achievement

In addition, the following features were identified as key to success in closing the gap in educational achievement:

- Personalized learning opportunities
- Informal, flexible approaches to learning
- A focus on practical hands-on activities
- A focus on developing skills
- Elements of choice and autonomy
- Ongoing consultation and discussion
- Ongoing monitoring, review and assessment
- Early intervention and strong multi-agency support

There are many examples of effective practice in Aberdeen which have had positive impacts on learners, families and communities. These include the Aberdeen Early Years and Childcare Partnership, our 16+ Learning Partnerships, our 3Rs schools, our Family Learning team, Family Centres, Out of school care, support for children and young people with Social, Emotional and Behavioural Needs (SEBN), University for Children and Communities, XL clubs, Chess in school, our Skills for Work programme, successful partnerships with Higher and Further Education and our successful School/College links.

It is proposed that our Closing the Gap work to date is mainstreamed around the following 3 themes, using shared approaches to self evaluation and taking an outcome-focussed approach:

- 1. Early Intervention
- 2. School transitions
- 3. Post-school transitions

It is suggested that a further report outlining impact and outcomes to date be provided to Education, Culture and Sports Committee in June 2011.

<sup>2</sup> HMIE - Missing out - a report on children and young people at risk of missing out on educational opportunities, 2006